

CUSTOM SIZING

Item # _____

All EZ-ON transportation vests can be custom made to fit the passenger properly. We need the following measurements to ensure proper fit. Custom transportation vests can be designed for passenger's individual needs.

CHEST STRAP
AT NIPPLE LINE



BOTTOM STRAP SITTING DOWN OVER HIP BONES



SHOULDER TO BOTTOM STRAP SITTING DOWN



_____ INCHES

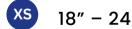
____INCHES

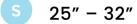
____ INCHES

STANDARD SIZING

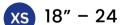
Sizes are according to chest & waist circumfrence.

403 PUSH BUTTON VEST





303Z, MAX2, MAXPV



503 LAYDOWN VEST